

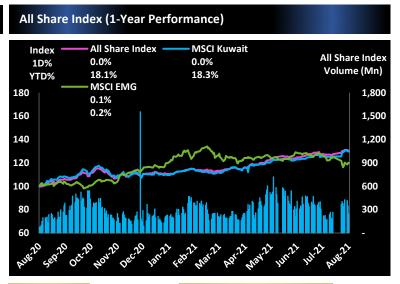
### Kuwait | August 3, 2021

On Tuesday, overall market sentiment was mixed, as three out of four major indices ended in the green, while Premier Market Index slipped 0.04% to close at 7,127.00 points. All-Share Index ended marginally higher by 0.02% and closed at 6,547.82 points, Main Market Index increased 0.14% to end at 5,413.44 points, and BK Main 50 Index rose 0.26% to settle at 5,700.22 points.

In the Premier Market Index, BOURSA was the top percentage gainer with a gain of 1.76%, as the company reported a 93% YoY increase in net profit in 2Q21. MABANEE was the second-highest gainer with an increase of 1.66%. On the other hand, HUMANSOFT was the top percentage loser with a loss of 2.14%, followed by BPCC with a decline of 2.02%. The total value traded in the Premier Market Index was KWD 30.9 mln, and the volume was 79.3 mln shares. In the Main Market Index, MAZAYA, which declined 0.54%, witnessed the highest traded value of KWD 2.4 mln and the second-highest volume of 25.9 mln shares. NRE, which remained unchanged, recorded the secondhighest traded value of KWD 1.9 mln.

### **Economic / Company News**

- KFH Financial Results for 2Q21
- **BOURSA Financial Results for 2Q21**
- CABLE Financial Results for 2Q21
- FIRSTDUBAI Financial Results for 2Q21
- FUTUREKID Financial Results for 2Q21
- GPI Financial Results for 2021
- NIH Owns 26% of Eti Tech General Trading
- ALOLA Completion of the procedures for transferring ownership of a subsidiary co
- ALEID Acquisition of a subsidiary Source: Boursa Kuwait



Compared to 1Y Daily Avg

value II	aucu	0.52 111111	Compared to 11 b	uny / teg	11.0/0
GCC Bo	ourses				
Index	— Saudi Arab	ia —— Qata	r — Dubai		Abu Dhabi
1D%	0.5%	0.2%	0.2%		0.4%
YTD%	29.0% — Kuwait	3.9% —— Oma		1	47.3%
	0.0%	-0.2%			
180	18.1%	9.3%			
160					ممر
140					
120					
100					
80					
60	2 2	2 2 1			
Aug 20 Ser	to Oct. to Mon.	to Decido Jania	tepy wary bary	422 Jun 21 J	N.21 AUB.21
Source: Pub	licly available r	narket data			

Value Traded

#### **Major Global Indices Indices Last Price** 1D% WTD% MTD% YTD% DJ Industrial 35,116.40 0.8 0.5 0.5 14.7 S&P 500 4,423.15 0.8 0.6 0.6 17.8 Nikkei225 27,641.83 -0.5 1.3 1.3 0.7 **Hang Seng** 26,194.82 -0.2 0.9 0.9 -3.8 **FTSE 100** 7,105.72 0.3 1.0 1.0 10.0 CAC 40 6,723.81 0.7 1.7 1.7 21.1 MSCI World 3,092.51 0.5 0.8 0.8 15.0

Source: Publicly available market data

**MSCI Emg** 

### **Major Commodities / Currencies**

1,294.18

	Last Price	1D%	WTD%	MTD%	YTD%
Gold (\$/MT Ounce)	1,814.10	-0.4	-0.2	-0.2	-4.4
Silver (\$/Troy Ounce)	25.58	0.0	0.1	0.1	-3.4
Brent Crude Oil (\$/BBL))	72.41	-0.7	-5.1	-5.1	39.5
OPEC Oil (\$/BBL)	73.89	-1.5	-0.7	-0.7	45.5
EUR/USD	0.843	0.1	0.1	0.1	3.5
USD Index	92.04	0.0	-0.2	-0.2	2.3
JPY	109.02	-0.3	-0.6	-0.6	5.6

0.1

1.3

1.3

0.2

Source: Publicly available market data

#### **Market Calendar**

Date	Day	<b>Company Name</b>	Event
4-Aug	Wednesday	AUB	<b>BoD Meeting</b>
4-Aug	Wednesday	KPROJ	<b>BoD Meeting</b>
4-Aug	Wednesday	NINV	<b>BoD Meeting</b>
4-Aug	Wednesday	BKIKWT	<b>BoD Meeting</b>
4-Aug	Wednesday	INOVEST	<b>BoD Meeting</b>
4-Aug	Wednesday	GFC	<b>BoD Meeting</b>

Source: Boursa Kuwait

# **Kuwait Investment Company | Investment Research**



New High / Low

Daily Top Gainers						
Stock (Fils)	Last Price	52 W High	eek Low	1D%	YTD%	Value (KD'000)
FTI	51.1	57.9	29.0	15.4	38.1	0.0
BAREEQ	40.7	102.0	14.1	14.3	-38.3	1,542.9
MUNSHAAT	52.3	121.0	44.5	9.0	-25.3	12.7
EDU	699.0	900.0	458.0	3.1	113.1	229.0
MANAZEL	44.0	60.0	27.6	2.8	37.5	224.1

Daily Top Losers						
Stock (Fils)	Last Price	52 We	eek Low	1D%	YTD%	Value (KD'000)
KSHC	34.0	39.6	24.6	-9.3	6.3	0.0
QIC	68.9	96.0	63.3	-5.0	-8.1	0.2
PAPCO	54.0	80.0	51.5	-4.9	-16.9	0.0
WARBACAP	62.3	80.0	41.5	-4.9	27.1	0.3
HAYATCOMM	86.1	94.0	41.0	-4.3	53.8	9.6

Daily Volume	Leaders			
Stock (Fils)	Last Price	1D%	YTD%	Volume ('000)
BAREEQ	40.7	14.3	-38.3	40,961
AUB	245.0	1.2	7.9	30,212
MAZAYA	92.4	-0.5	62.1	25,955
GBK	238.0	-0.8	8.7	12,735
ARZAN	166.0	1.8	196.4	11,573

Daily Value Leaders						
Stock (Fils)	Last Price	1D%	YTD%	Value (KD'000)		
AUB	245.0	1.2	7.9	7,394		
KFH	786.0	-0.3	16.1	3,659		
NBK	887.0	0.2	5.6	3,082		
GBK	238.0	-0.8	8.7	3,032		
HUMANSOFT	3,570.0	-2.1	-6.0	2,641		

Source: Boursa Kuwait (for all tables and charts on page 2)

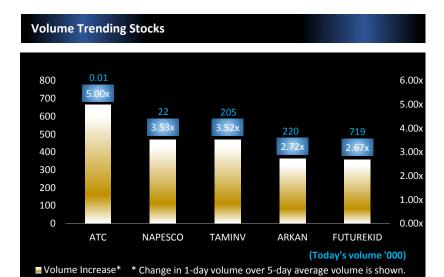
Stocks Trading Near 52 Weeks High					
Stock (Fils)	Last Price	52 W High	% Below 52 W High	Value (KD'000)	
BOURSA	1,618.0	1,619.0	-0.1	480.2	
AUB	245.0	247.0	-0.8	7,393.8	
KFH	786.0	795.0	-1.1	3,658.5	
NBK	887.0	898.0	-1.2	3,082.3	
ALMUTAHED	301.0	305.0	-1.3	39.1	

Stocks Trading Near 52 Weeks Low					
Stock (Fils)	Last Price	52 W Low	% Above 52 W Low	Value (KD'000)	
NAPESCO	865.0	855.0	1.2	18.7	
AZNOULA	225.0	220.0	2.3	142.4	
STC	860.0	822.0	4.6	115.6	
PAPCO	54.0	51.5	4.9	0.0	
YIACO	450.0	424.0	6.1	0.0	

Market Breadth				
5800 5600	Il Share Index ance/Decline lig		Jul-21	150 350 550 750 950 Aug-21
Advancing Volume	124.0 Mln	Advancing	g Shares	52
Declining Volume	98.7 Mln	Declining	Shares	66
Unchanged Volume	20.3 Mln	Unchange	d Shares	21

## **Kuwait Investment Company I Investment Research**





## **Sectoral Valuation Multiplies**

Sector/Indices	Market Cap (KD Mln)	Weight (%)	P/E (TTM)*#	P/BV (TTM)*
All Share Index	38,418.76	100.00%	23.0x	1.7x
Premier Market	29,097.91	75.74%	25.8x	2.1x
Main Market	9,320.85	24.26%	14.8x	1.0x
BANKS	22,005.57	57.28%	30.7x	2.1x
FINANCIAL SERVICES	3,489.53	9.08%	9.1x	1.1x
REAL ESTATE	2,545.51	6.63%	34.0x	1.0x
INSURANCE	504.32	1.31%	9.8x	1.0x
INDUSTRIALS	4,109.98	10.70%	23.8x	1.3x
BASIC MATERIALS	954.82	2.49%	26.0x	1.4x
CONSUMER STAPLES	232.13	0.60%	17.1x	1.5x
TELECOMMUNICATIONS	3,312.87	8.62%	15.1x	1.8x
ENERGY	295.28	0.77%	17.7x	1.1x
TECHNOLOGY	10.30	0.03%	24.1x	0.9x
HEALTH CARE	161.06	0.42%	34.6x	2.5x
CONSUMER DISCRETIONARY	549.88	1.43%	19.6x	1.6x
UTILITIES	247.50	0.64%	20.1x	3.5x

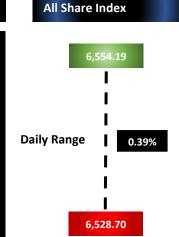
Source : Boursa Kuwait and KIC Research

\*Based on data as on TTM 31.3.2021

# Market cap weighted, excluding companies with negative earnings

Stocks with	Stocks with Highest Daily Price Range (Fils)						
BAREEQ	ALDEERA	KSHC	MUNSHAAT	WETHAQ			
	H, 200.0 200.0 L, 180.0						





Source: Boursa Kuwait

(for the 3 charts)

**Sectoral Performance** 

	Last					Advances /	Volume Traded /
Sectoral Indices	Price	1D%	WTD%	MTD%	YTD%	<b>Declines Ratio</b>	5-day Avg Vol
All Share Index	6,547.82	0.0	-0.5	-0.5	18.1	0.79	0.69
Premier Market	7,127.00	0.0	-0.5	-0.5	17.8	0.54	0.85
Main Market	5,413.44	0.1	-0.4	-0.4	18.9	0.85	0.63
BANKS	1,489.24	0.1	-0.8	-0.8	18.0	1.33	1.11
FINANCIAL SERVICES	1,225.44	0.0	0.7	0.7	31.8	1.40	0.72
REAL ESTATE	1,210.93	0.4	0.1	0.1	27.1	0.63	0.46
INSURANCE	1,406.00	-0.7	0.1	0.1	21.6	1.00	0.70
INDUSTRIALS	1,156.49	-0.6	-0.3	-0.3	29.8	0.43	0.57
BASIC MATERIALS	1,070.63	-0.3	-0.6	-0.6	19.1	2.00	1.10
CONSUMER STAPLES	761.88	-0.4	-1.2	-1.2	-6.9	0.00	1.06
TELECOMMUNICATIONS	1,080.43	-0.1	-0.9	-0.9	-2.0	0.50	0.35
ENERGY	1,417.24	-0.4	0.1	0.1	11.0	0.50	0.53
TECHNOLOGY	749.33	0.0	-1.0	-1.0	49.1	N/M	1.90
HEALTH CARE	800.47	0.0	0.0	0.0	-3.2	0.00	1.43
CONSUMER DISCRETIONARY	1,026.23	-0.2	-0.9	-0.9	37.5	0.80	0.55
UTILITIES	592.11	-0.9	-0.9	-0.9	-18.8	0.00	0.42

Source: Boursa Kuwait

## **Kuwait Investment Co. (K.S.C.P)**

5<sup>th</sup> Floor, Souk Al-Manakh, Mubarak Al-Kabir Street, Sharq, Kuwait

P.O. Box 1005, Safat 13011, Kuwait

Tel: (+965) 1888852 (+965) 22967000

Email: research@kic.com.kw

Websites: www.kic.com.kw / www.kictrade.com





### **Disclaimer:**

This document and material contained herewith have been produced, complied, and issued by Kuwait Investment Company- KIC (K.S.C.P.). Kuwait Investment Company is a public shareholding company, incorporated and domiciled in the State of Kuwait, and is regulated by the Central Bank of Kuwait (CBK) and Capital Markets Authority (CMA) as an investment and finance company. The Company has obtained the information used in this document from sources it believes to be reliable, but the issuer does not guarantee, neither its accuracy nor completeness, nor provides an independent verification of the material contained therein. KIC may, from time to time to the extent permitted by law, participate or invest in other financing transactions with the issuers of the securities, perform services for or solicit business from such issuer and/or have a position or effect transactions in the securities or options thereof. KIC may, to extent permitted by the applicable Kuwaiti Law or other applicable laws and regulations, effect transactions in the securities before this material is published to recipients. The opinions and estimates expressed herein are those of the issuer and subject to change at any time without any prior notice. Accordingly, no representation or warranty, expressed or implied, is made as to and no reliance should be placed on the fairness, accuracy, completeness or correctness of the information and opinions contained in this document. KIC accepts no liability for any loss arising from the use of this document or its contents or otherwise arising in connection therewith. This document should not relied upon or used in substitution for the exercise of sound judgment. KIC shall have no responsibility or liability whatsoever in respect of any inaccuracy in or omission from this or any other document prepared by KIC for, or sent by KIC to any entity, and any such entity shall be responsible for conducting its own scrutiny, investigation, and analysis of the information contained or referred to in this document and

Opinions and estimates constitute KIC's judgment and are subject to change without prior notice. Past performance is not a reliable indicator of future results. This document does not constitute an offer or invitation to subscribe for or purchase any securities, and neither this document nor anything contained herein shall form the basis of any contract or commitment whatsoever. This document is not an offer to sell or a solicitation to buy any securities. It is being furnished to the reader solely for his/her information and may not to be redistributed inside Kuwait or by any jurisdiction outside Kuwait where this action is restricted by law. Entities who receive this report should make themselves aware of and adhere to any such restrictions. By accepting receipt of this report, the reader agrees to be bound by the foregoing limitations.